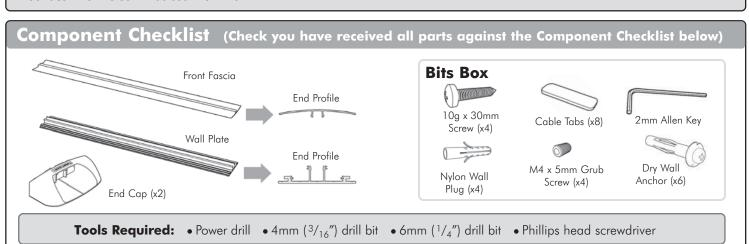
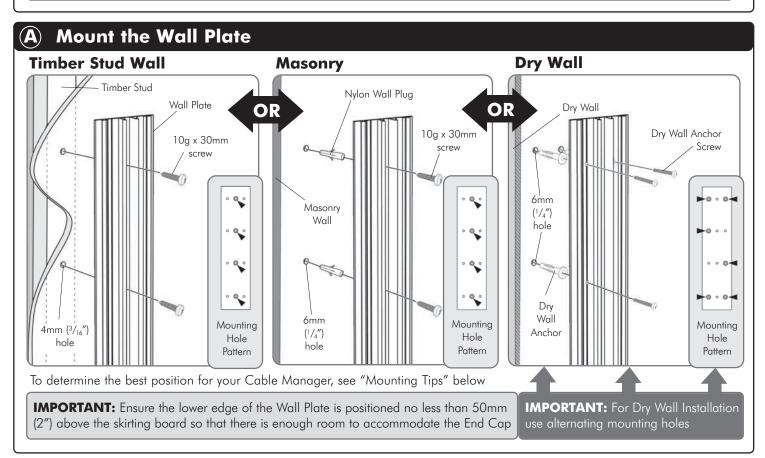
TELEHOOK®

Cable Manager

IMPORTANT NOTES

- It is recommended that your display be installed prior to the installation of this product.
- If you wish to paint your Cable Manager, please consult your paint specialist for advice.
- Surface finish: Clear Anodised Aluminium

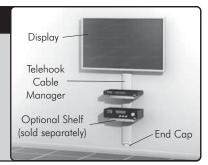




Mounting Tips:

Telehook Cable Manager has been designed to hide the cables of a wall mounted display. Therefore, it is recommended that it is mounted vertically and centrally below your display. The adjoining image shows a typical Cable Manager installation.

Ideally, the top of Telehook Cable Manager should sit just under the lower edge of your display with the bottom of Telehook Cable Manager (i.e. the End Cap) sitting approximately 50mm (2") above the floor or skirting board.



B Mount your Display

- Mount your display onto its wall mount bracket
- Connect all the required cables to the display and if necessary, manoeuvre it into its final viewing position

